# Fall Tree Number Matching

©2017 MomInspiredLife.com

Font from: KimberlyGeswein.com

Clip art from:







Hidesy's Clipart

## Thank You!

Thank you for downloading this product! I hope you find it useful and fun, and I hope it saves you a ton of time.

If you like this product, be sure to check out all of my other printables at: <u>Printables - Mom Inspired Life</u>

Please follow me via social media as well, and be sure to subscribe to my newsletter so you can find other activities and resources to use with your kids.

> <u>Mom Inspired Life Blog</u> <u>Mom Inspired Life Newsletter</u> <u>Mom Inspired Life Facebook Page</u> <u>Mom Inspired Life on Pinterest</u>

#### Terms and Conditions of Use

This file is for personal, classroom or public library use only. By using them, you agree that you will not copy or reproduce the files except for your own personal, non-commercial use.

**Modification of terms.** I have the right to modify the terms of this Agreement at any time; the modification will be effective immediately and shall replace all prior Agreements.


You may	You may NOT
<ul> <li>Print as many copies as you'd like to use in your classroom, home or public library.</li> <li>Post online about a printable (for example—take a picture of your child or student using it), giving proper credit to MomInspiredLife.com and must link back to the original source for downloading.</li> </ul>	<ul> <li>Claim my files as your own.</li> <li>Alter my electronic files in any way.</li> <li>Sell or in anyway profit from my electronic files.</li> <li>Print my files and then sell the printed copies to others.</li> <li>Store or distribute my files on any other website or another location where others are able to electronically retrieve them (for example: Amazon Inspired, Dropbox, 4Shared, Mediafire, Facebook groups and forums, etc.).</li> <li>Email my files to anyone or transmit them in any other fashion</li> </ul>


#### Instructions:


- 1. Place a number card on the tree mat.
- 2. Match the three corresponding leaves to the tree.


### **Supplies Needed:**

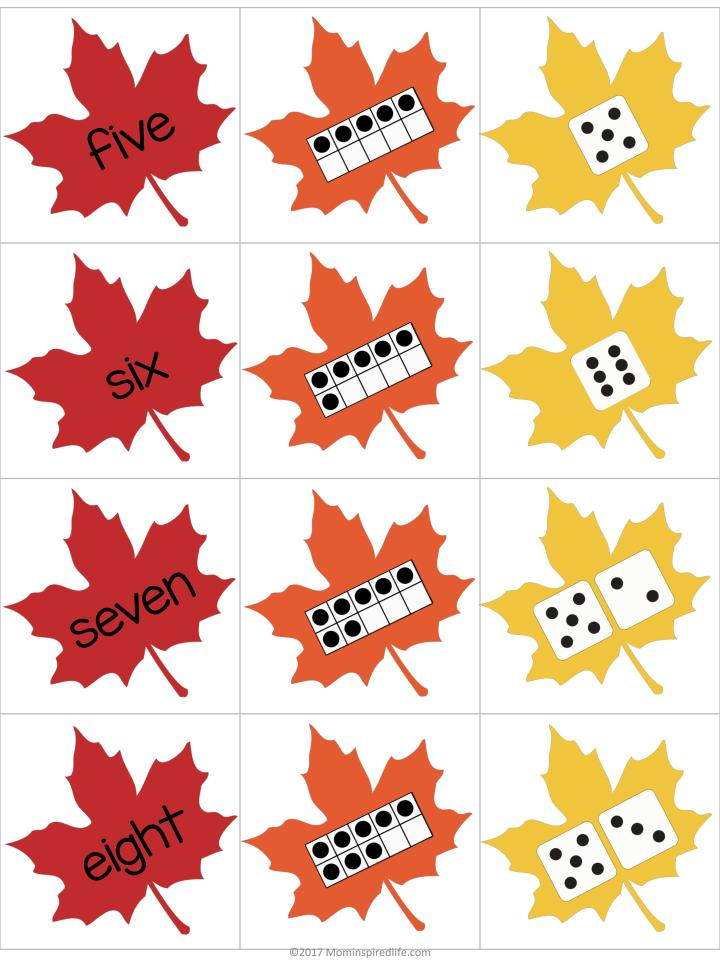
- 1. Cardstock (to print onto)
- 2. Laminator and laminating sheets (for durability)
















©2017 Mominspiredlife.com



2017 Mominspiredlife.com



©2017 Mominspiredlife.com